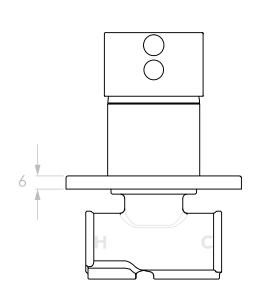


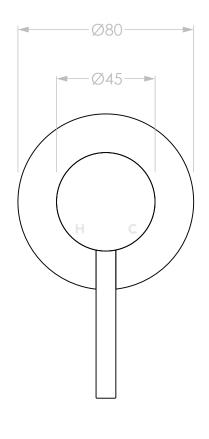
PRODUCT:	BLOOM WALL MIXER
SIZE:	130H x 112D x 80W
TYPE:	MIXER
VERSION: 02	DATE: 03/04/2023

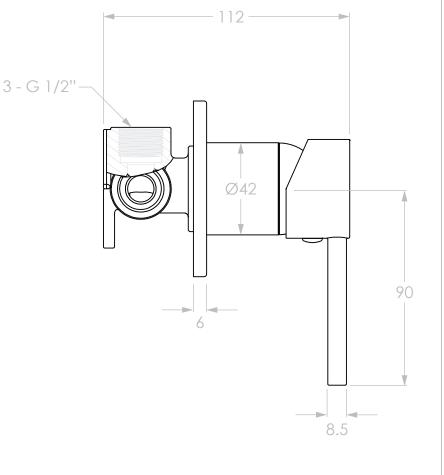
CHROME MATTE BLACK (ELECTROPLATED) BRUSHED NICKEL (PVD) BRUSHED BRASS (PVD) BRUSHED GUNMETAL (PVD)

JTAPSBLMCP JTAPSBLMBA JTAPSBLMNK JTAPSBLMBB JTAPSBLMBGM









ALL DIMENSIONS ARE NOMINAL AND SUBJECT TO CHANGE. DO NOT DRILL OR ROUGH IN UNTIL YOU HAVE RECEIVED AND MEASURED YOUR PRODUCT. ALL DIMENSIONS ARE IN MILLIMETRES.
DO NOT MEASURE FROM DRAWING.

WATER SUPPLY REQUIREMENTS:

NOT RECOMMENDED FOR GRAVITY FED WATER SYSTEMS OR WATER TANKS.

WORKING PRESSURE: 350 – 500KPA (INCLUDING COLD AND HOT WATER PRESSURE)

MAXIMUM PRESSURE: TEMPERATURE RATING: 73PSI / 500KPA 5°C - 65°C

(MUST NOT EXCEED 70°C)

INSTALLATION SHOULD COMPLY WITH AUSTRALIAN STANDARD AS/NZS 3500 OR RELEVANT LOCAL AUTHORITY REQUIREMENTS.